

DC MILL DUTY CONTACTORS



BCH ELECTRIC LIMITED

we care for you



DC Mill Duty Contactors

900 Range (Rating 15A, 25A, 50A, 150A, 300A & 600A)

BCH DC type 900 Mill Duty Contactors have been designed keeping in view the arduous environment and duty conditions in the crane and steel industries as well as industrial control applications. The range covers ratings 15A, 25A, 50A, 150A, 300A and 600A all capable of switching AC or DC circuits and fitted with operating coils which are DC energised. Surge suppressors to limit voltage transients are fitted as standard. The range covers single pole normally open with or without inductive time lag control and single pole normally closed switching arrangements.

Efficient mechanical interlocks can be fitted between adjacent normally open contactors of same size, for reversing duty. Electrical interlock switches which provide normally open or normally closed circuits can also be fitted.

Arch chutes with quick absorption and dissipation of heat are available. All these features are either inherent in the basic contactor design or are available as extras.

Construction

The construction comprises a cast or forged frame and armature assembly, forming the iron circuit and mounted on an insulated steel channel.

The arc shield and magnetic blow-out structures are designed to quickly absorb and dissipate the heat caused by arcing. Besides increasing contact life, the moulded arc chute offers advantages of improved mechanical life & cooling characteristics, plus superior arc tracking resistance. The arc chutes are hinged to provide front accessibility to the fixed and moving contacts for inspection and replacement purposes in operation, the arc chute is held in its 'down' position by a leaf spring arrangement which resists the effect of violent shock or vibration as encountered on devices such as charging cranes.

Operating coils

The operating coils are DC energised and are insulated to Class B. Protection against high induced voltage within the coil is given by 600 volt metrosil unit which is fitted to each contactor across the coil terminals.

High performance contacts

The main contacts are forged from high grade cadium copper which has been proved by extensive testing and services, to be a superior material in terms of performance and contact type. The contacts are easily renewable.





Arc chutes

The arc chutes are moulded from asbestos filled material for quick absorption and dissipation of the heat created by arcing. Contact can easily be inspected and maintained without removing the arc chute.

Mounting arrangements

The contactors can be mounted on the panel in three different ways. On sheet steel and insulated base.

Surface mounting, back connected

This methods is ideally suitable for panel builders who mount the components on bases of Sindanyo, permali or similar insulating material . The contactor is mounted flush against the panel connections being made to stems passing through the panel to the component. If required, wiring may be completed before mounting the components.

Surface mounting, front connected

This is suitable for panel builders who use single contactor or who can provide sufficient panel space for the main connections to run around the components rather than between them and the panel base.

Elevated mounting, front connected

This arrangement is intended for use with sheet steel panels where a dead back feature is required and the connections are all front-ofboard. It is particularity suitable for use in torsionbox girder or control house locations.

The contactors are mounted on stand-off insulators allowing the mains connections to run between the contactor and the panel base. This system allows the main connections to be fitted before the components are assembled on to the panel base

It also gives complete front accessibility because all contactors are assembled from the front and are therefore removable from the front without disturbing the main wiring.

Inductive time limit control (I tl)

The time limit control is still a universal favourite in crane and mill application because of its simplicity and ruggedness. No timers, series relays or dashpots are required. Itl Contactors (accelerating contactors) have two coils--a closing coil and a hold-out coil which is designed to prevent instantaneous closing. The hold-out coil operates on an iron core having a very small airgap and a highly inductive circuit. When the voltage is removed from the hold-out coil and the coil is short circuited, the current continues to flow for a short period of time. This prevents the contactor from closing until the current falls to almost zero by which time it is overcome by the current flowing in the closing coil, thus allowing the contactor to close.

Electrical interlocks

Two electrically-isolated circuits are available in each interlock assembly. Two interlock assemblies can be fitted to each type of normally open contactor and one assembly can be fitted to each normally closed or time lag (accelerating) contactor. A variety of circuit combinations can be obtained and conversions can be easily accomplished without removing the interlock from the contactor.

Mechanical interlocks

These are available between two single pole normally open contactors of same rating and are doubly insulated to afford the maximum safety in steel mill requirements.

Double Pole DC Contactors

A double pole version of normally open contactor is available which is made by mechanically interlinking the armature of two single pole normally open contactors. This provision is possible only for 914, 915 & 916 type contactors.

Electrical and mechanical ratings

All values are based on the requirements of IEC 158-1 IS 2959 and VDE 0660, ambient temperature 60°C, altitude not exceeding 2000 m etc.

Mechanical endurance : 20 million operations Electrical endurance : 1 million operations Number of operations : 600 operations per hour

Insulation voltage (Ui) : 600 V



Contact arrangements

	914-915-916 (150A-300A-600)	CONTACTOR TYPE 924-925-926 (150A-300A-600)	934-935-936 (150A-300A-600)
Main contacts	1 NO	1 NC	1 NO (accelerating)
Auxiliary	1 NO + 1 NC,	1 N0 + 1 NC	1 NO + 1 NC
contacts	2 NO or 2 NC	or	or
	2 NO + 2 NC	2 NO	2 NO
	4 NO or 4 NC	or	or
		2 NC	2 NC

Main contact rating - DC

C	ONTACTO	R	RATED THERMAL CURRENT I Th	OPERATIONAL CURRENT I.e	MAKING AND BREAKING	RATED VOLTAGE
N/O	I TL	N/C		DC 5	CURRENT	
SP	SP	SP	Α	Α	Α	V
912	-	-	50	50	200	600
914	934	924	150	150	920	600
915	935	925	300	300	1800	600
916	936	926	600	600	3120	600

Main contact rating - AC

N/O SP	l tl SP	N/C SP	200/ HP	250V KW	380/ HP	600V KW	200/2 HP		380/6 HP	600V KW	CONTINUOUS 8 HOURS OPERATIONA & BREAK A	L	INTERMITTENT CRANE & MILL OPERATIONAL A	MAKE & BREAK A	TWO OPERATIONS PER HOUR MAXIMUM BREAK A
912			5	12	30	25	25	19	40	30	50	200	65	100	200
914	934	924	50	37	100	75	75	55	125	90	150	900	200	300	900
915	935	925	100	75	200	150	150	110	250	186	300	1800	400	600	1800
916	936	926	200	150	400	300	250	186	500	370	600	3600	800	1200	3600

Auxiliary contact rating

SUPPLY	VOLT	CURRENT RATING V	TYPE OF LOAD A
AC	110	6.00	-
AC	660	1.00	-
DC	100/120	3.50	Resistive
DC	200/230	1.10	Resistive
DC	600	0.35	Resistive
DC	110	2.00	Inductive
DC	600	0.23	Inductive



Insulation class of Coil : E

Coil operating volt. range : +10% -15% of rated voltage

CONTACTOR TYPE	912	914-924-934	915-925-935	916-926-936
Blowout coil rating	15,25,50	150A	300A	600A
Optg. time (app. msec.)				
Energised to fully closed	90	110	130	200
De-energised fully open	70	70	70	95
*Minimum arcing clearance				
Upto 250 Volts	50mm	64mm	89mm	114mm
Upto 600 Volts	64mm	89mm	114mm	140mm

^{(*} Minimum Arcing requirement from any point on outer periphery of arc chute to door or top of enclosure).

Mounting Arrangement

TYPE OF	TYPE OF	CAT	: CODE
MOUNTING	CONNECTION	ON SHEET STEEL	ON INSULATED BASE
Surface	Front	XS	XI
Surface	Rear	YS	YI
Elevated	Front	ZS	ZI

Voltage code 110 DC : A1

220 DC : B1 440 DC : C1

(specify coil voltage in place of Voltage code for non-standard Voltage).

Example: A Single pole normally Open contactor with 110V coil suitable for surface mounting front connection on sheet steel is termed as: 914XS/A1

Important: Please specify if contactor is intended for use on AC.

Coil Consumption

CONTACTOR TYPE	WATTS
912	30
914,934	35
915,935,924	40
916,936,925	45

Note: The coil of 926 Contactor is used alongwith economy resistor and therefore the wattage consumption varies with voltage. The information can be furnished on request.

Accessories

Auxiliary contact block

CONFIGURATION	CODE
1 NO + 1NC	AC10E11
2 NO	AC10E20
2 NC	AC10E02
4 NO	AC10E40
4 NC	AC10E04
2 NO + 2 NC	AC10E22

Time delay for accelerating contactor: 650 m secs. (3 secs approx capacitors)



Mechanical Interlock

MOUNTING TYPE OF MOUNTING	BASE	914 CAT. CODE	916 CAT. CODE	
Elevated	insulated base	AC10M1	AC10M5	AC10M9
Surface	insulated base	AC10M2	AC10M6	AC10M10
Elevated	Sheet Steel	AC10M3	AC10M7	AC10M11
Surface	Sheet Steel	AC10M4	AC10M8	AC10M12

Note: When the NC contactor is in its de-energised state, the auxiliary contact block is in its actuated mode, consequently, care must be taken to ensure the contact arrangement is in line with the requirements.

Terminal capacity of main contacts

CONTACTOR TYP	E CABLE SOCKET	SUITABLE FOR		
		BUSBAR		
		CU	Al	
	Α	MM2	MM2	
912		10 x 2.5	10 x 2.5	
914,924,934	200	25 x 5	40 x 5	
915,925,935	400	25 x 5	40 x 5	
916,926,936	900	40 x 10	50 x 10	

Terminal capacity of auxiliary contacts: 10 mm²

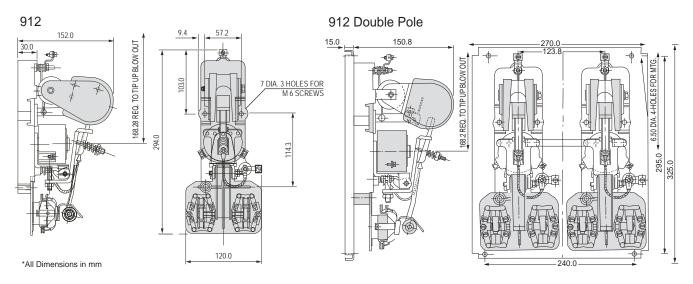
Weights (Kg.)

TYPE	Kg.	TYPE K	g TYPE	Kg	Type Kg
912	3* / 4#	934 10	.0 935	17.3	936 32.3
914	8.2	915 13	.6 916	21.8	
924	9.1	925 17	.3 926	32.3	

Catalogue Code

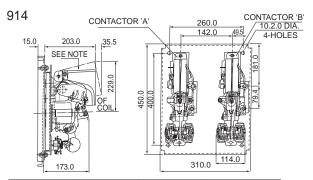
Prod. code	TYPE	50A	150A	300A	600A
	Normally open	912	914	915	916
	Normally close		924	925	926
	Normally open		934	935	936
	(accelerating type)				

Dimensions (mm)





Dimensions (mm)



Γ	Supply Volts	Coil Volts Of	Coil Volts Of	Remarks
		Contactor 'A'	Contactor 'B'	
Γ	220 Volts D.C.	110 Volts D.C.	110 Volts D.C.	Coil of Contr. A & B
				Connected in Series
Γ	440 Volts D.C.	220 Volts D.C.	220 Volts D.C.	Do
ı	110 Volts D.C.	55 Volts D.C.	55 Volts D.C.	Do

NOTE:

MINIMUM ARCING REQUIREMENTS FROM ANY POINT ON OUTER PERIPHERY OF BLOWOUT ARC SHIELD TO DOOR OR TOP OF ENCLOSURE IS 90 mm AT 600 V D.C. MAX. 63 mm AT 250 V D.C. MAX.

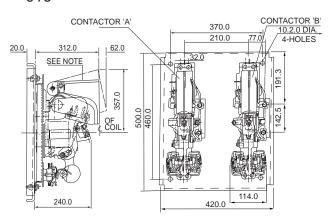
915 CONTACTOR 'A' 340.00 CONTACTOR 'B 10.2.0.DIA. 4-HOLES

Supply Volts	Coil Volts Of	Coil Volts Of	Remarks
	Contactor 'A'	Contactor 'B'	
220 Volts D.C.	110 Volts D.C.	110 Volts D.C.	Coil of Contr. A & B
			Connected in Series
440 Volts D.C.	220 Volts D.C.	220 Volts D.C.	Do
110 Volts D.C.	55 Volts D.C.	55 Volts D.C.	Do

NOTE

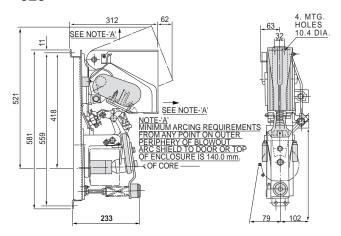
MINIMUM ARCING REQUIREMENTS FROM ANY POINT ON OUTER PERIPHERY OF BLOWOUT ARC SHIELD TO DOOR OR TOP OF ENCLOSURE IS 114.30 mm AT 600 VOLTS D.C. MAX. 88-90 mm AT 250 VOLT D.C. MAX.

916



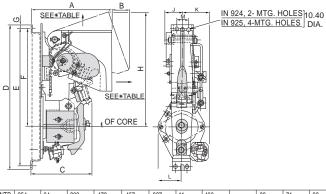
Γ	Supply Volts	Coil Volts Of	Coil Volts Of	Remarks
		Contactor 'A'	Contactor 'B'	
Γ	220 Volts D.C.	110 Volts D.C.	110 Volts D.C.	Coil of Contr. A & B
				Connected in Series
Γ	440 Volts D.C.	220 Volts D.C.	220 Volts D.C.	Do
L	110 Volts D.C.	55 Volts D.C.	55 Volts D.C.	Do

926



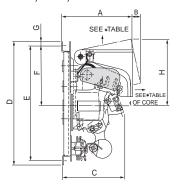
MINIMUM ARCING REQUIREMENTS FROM ANY POINT ON OUTER PERIPHERY OF BLOWOUT ARC SHIELD TO DOOR OR TOP OF ENCLOSURE IS 139.7 mm


924 & 925



FOR 925 CONTR.	254	64	203	479	457	327	11	400	-	86	71	32	
FOR 924 CONTR.	208	27	165	403	381	259	11	294	50.0	81	_	_	
TYPE	DIMN.'A'	DIMN.'B'	DIMN.'C'	DIMN.'D'	DIMN.'E'	DIMN.'F'	DIMN.'G'	DIMN.'H'	DIMN.'J'	DIMN.'K'	DIMN.'L'	DIMN.'M'	CHG.

*TABLE:	-			
TYPE	ARCIN	G CL	EARAN	CE AT
	250 V.	60	0 V.	
924	64	89		
005	00	44	A	





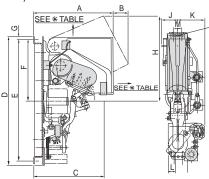
IN 914, 2-MTG. HOLES IN 915, 4-MTG. HOLES 10.4 DIA. IN 916, 4-MTG. HOLES

FOR 916 CONTR.	312	62	240	467	445	254	11	357	76	108	114	32	
FOR 915 CONTR.		64	203	429	406	225	11	298	65	77	114	32	
FOR 914 CONTR.	203	27	173	340	318	165	11	200	54	64	114		
TYPE	DIMN.'A'	DIMN.'B'	DIMN.'C'	DIMN.'D'	DIMN.'E'	DIMN.'F'	DIMN.'G'	DIMN.'H'	DIMN.'J'	DIMN.'K'	DIMN.'L'	DIMN.'M'	CHG.

250 V. 600 V. 914 915 916

FROM ANY POINT ON OUTER PERIPHERY OF BLOW OUT ARC SHIELD TO DOOR OR TOP OF ENCLOSURE.

934, 935 & 936



FOR 936 CONTR.		62	241	527	495	254	11	357	63	105	51	32	
FOR 935 CONTR.	252	64	203	484	457	225	11	298	56	86	51	32	
FOR 934 CONTR.	203	27	173	416	394	165	11	200	50	86	51		
TYPE	DIMN.'A	DIMN.'B'	DIMN.'C	DIMN.'D	DIMN.'E'	DIMN.'F	DIMN.'G'	DIMN.'H'	DIMN.'J'	DIMN.'K'	DIMN.'L'	DIMN.'M'	CHG.

*TABLE ARCING 250 V. 935 89 140

FROM ANY POINT ON OUTER PERIPHERY OF BLOW OUT ARC SHIELD TO DOOR OR TOP OF ENCLOSURE.

*All Dimensions in mm

BCH ELECTRIC LIMITED

Visit us at : www.bchindia.com

Corporate Office: 1105, New Delhi House, 27, Barakhamba Road, New Delhi - 110 001 Tel.: 91-11-23316029/3610/6539 Fax: 91-11-23715249 E-Mail: marketing@bchindia.com Registered Office: Block 1E, 216, Acharya Jagadish Chandra Bose Road, Kolkata - 700 017

Sales Offices

Ahmedabad

93, City Centre, Near Swastik Char Rasta, C.G.Road, Navrangpura, Ahmedabad - 380 009 Tel : (079) 26565719, 26565728 Mobile: 98256-07601

Fax: (079) 26561210 E-mail: ahmedabad@bchindia.com

Coimbatore 87, Dr. Nanjappa Road, Coimbatore - 641 018 Tel.: 0422-2305311 Mobile: 98430-53555 Fax: 0422-2302599 E-mail: coimbatore@bchindia.com

Hyderabad 210, Prajay Corporate House, 1-10-63864, Chikoti Garden, Begumpet, Hyderabad - 500 016 Tel.: 040-66206263/27763325 Mobile: 98493-99240 Fax: 040-66207273

E-mail: hyderabad@bchindia.com

Ludhiana

S.C.O - 18, IInd Floor, Feroze Gandhi Market, Ludhiana - 140 001 Tel.: 0161-5021807 Mobile : 98765-87088 Fax : 0161-2771807 E-mail : ludhiana@bchindia.com

Raipur 2nd Fhoor. Building No- B- 234, Indira Gandhi Vyavasayik Parisar, Pandri, Raipur - 492 004 Tel: 0771-4020213 Mobile: 98266-66092 E-mail: raipur@bchindia.com

BangaloreB.M.H. Complex, **II**nd Floor,
No. 22, Kengal Hanumanthiah Road,
Bangalore - 560 027 Tel. : 080-22273478. 41144878. 41144879 Mobile: 98455-46105 Fax: 080-22236759 E-mail: bangalore@bchindia.com

Works: 20/4, Mathura Road, Faridabad - 121 006 (Haryana) Tel.: 0129-4063000/4061026 Fax: 0129-2304024

Faridabad 110 & 117, Om Shubham Tower Neelam Bata Road, N.I.T. Faridabad - 121 001 (Haryana) Mobile : 98180-10700 E-mail: faridabad@bchindia.com

Indore 330-331, Indraprastha Tower, 6, MG Road, Indore - 452 001 Tel.: 0731-2510011 Mobile: 98266-66091 E-mail: indore@bchindia.com

Madurai

Madurai E 168/69, Santanam Road TVS Nagar Madurai-625003 Tel: 09843133990 Email- maduri@bchindia.com

Surat 601/A, 21st Century Business Centre Ring Road Surat - 395 002 Mobile : 91 9825607617

Bhubaneswar

Plot No. 4708/1, Gajapati Nagar, Bhubaneswar - 750 005 Tel.: 0674-2301767 Mobile : 98610-81767

E-mail: bhubaneswar@bchindia.com

Gurgaon SF-203, Navkriti Arcade Block-A, Sushant Lok, Phase-II Gurgaon - 122 001 (Haryana) Mobile : 99101-55464 E-mail: gurgaon@bchindia.com

Jaipur 25, Hathroi, Gopalbari, Jaipur - 302 001 Tel.: 0141-5104521 Mobile: 98290-10813 Fax: 0141-2363521 E-mail: jaipur@bchindia.com

A-151, Mittal Tower, Nariman Point, Mumbai - 400 021 Tel.: 022-22822947/22826039 Mobile: 98923-00706 Fax: 022-22822858 E-mail: mumbai@bchindia.com

Trichy
Kingston Park,
Second Floor,
19/1, Puttur High Road,
Ramalinga Nagar,
Trichy - 620 003.
Mobile: 99406 76502
Email : trichy@bchindia.com

Chandigarh SCO 121-22-23, Ist Floor, Sector 34-A, Chandigarh - 160 022 Tel.: 0172-5078957 Mobile: 98554-87089 E-mail: chandigarh@bchindia.com

Guwahati 2nd Floor, Maya Ville, Borthakur Mill Road, Ulubari Guwahati - 781 0007 Mobile: 09435407024 E-mail: guwahati@bchindia.com

Jamshedpur 3rd Floor, Aastha Trade Centre, 'Q' Road, Bistupur, Jamshedpur - 831001 Tel.: 0657-6573507 Mobile: 98351-82109
Fax: 0657-2420439
E-mail: jamshedpur@bchindia.com

Block No. 238-B,

Opp. Dharamdas Darbar, Nr. Choudhary Chowk, Jaripatka, Nagpur, Maharashtra - 440 014 Mobile: 99701-80877 E-mail: nagpur@bchindia.com

Vadodara 101, Toran Complex, Vikas Nagar Old Padra Road Vadodara - 390 020. Tel.: 0265-6548444 E-mail: baroda@bchindia.com

Chennai
LVR CENTRE, 3rd Floor
No. 7, Seshadri Road,
Alwarpet, Chennai - 600 018
Tel: 044-24997042, 24997002
Mobile: 98402-85500
Fax: 044-24998853
E-mail: chennai@bchindia.com

Hospet 940C, Third Cross Third Ward, Patel Nagar Station Road, Hospet-583201 Hospet-583201 Tel: 09845930782 Email- hospet@bchindia.com

East India House, 3rd Floor, 20-B, Abdul Hamid Street, Kolkata - 700 069 Tel.: 033-22138508 / 10 Mobile: 98303-36101 Fax: 033-22138512 E-mail: kolkata@bchindia.com

New Delhi

801, Akash Deep, 26A, Barakhamba Road, New Delhi - 110 001 Tel.: 011-23313878 Mobile: 98102-12502 Fax: 011-23739230 E-mail: delhi@bchindia.com

Vishakapatnam Venu Vaibhavam, 2rd Floor, Flat No. 201, Palace Layout, Pedda Waltair, Vishakapatnam - 530 017 Mobile : 98493-99238 E-mail : vizag@bchindia.com

Cochin

2nd Floor, 32/1495 B-1, Chakos Chambers, By Pass Junction Cochin - 682 025 Tel.: 0484-6593697 Mobile: 98477-43393 E-mail: cochin@bchindia.com

Hubli

Hubli
A-5, Navaniketan Apartments
Ashok Nagar
Hubli (Karnataka)
Tel, : 0836-3090472
Mobile No. 98802-90471
Email- hubli@bchindia.com

Lucknow
Madan Plaza, 3" Floor,
14, Station Road, Lucknow
Tel.: 0522-4025597/4025997/4025697
Mobile: 98399-12304
E-mail: lucknow@bchindia.com

R. Sarosh Bhawan, 16-B/1, Dr. Ambedkar Road, Pune - 411 001 Tel.: 020-26052590 Mobile: 98220-11086 Fax: 020-26135224 E-mail: pune@bchindia.com

Western UP & Uttarakhand 8. Cooperative Industrial Estate Patel Nagar Dehradun : 248001 Uttarakhand Mobile : 9760005793 E-mail : dehradun@bchindia.com

resident Engi	neers mooden
Agartala	94361-28939
Haldwani	99970-12643
Kanpur	98392-34539
Muzaffarnagar	98970-73741
Renukoot	98399-55117
Ambala	93541-18839
Durganur	97320-03364

eı.		
K	olhapur	98906-26205
Ν	ashik	98900-12944
S	alem	98433-19533
U	daipur	98292-44085
В	hopal	98266-66093
G	haziabad	98107-44937
Já	abalpur	98268-03656

Kota	98290-14899
Navi Mumbai	98923-00701
Silchar	94354-04033
Vijayawada	98662-20504
Baddi	93187-78975
Gorakhpur	98392-24988
Jalandhar	98763-47188

Mangalore	98457-31944
Pondichery	98942-22033
Siliguri	98320-11433
Bhilai	98266-12907
Gwalior	98268-03658
Jodhpur	98292-18618
Rajkot	98256-04709

Tirupathi	98661-30930
Warangal	98495-51691